KEDIA ADVISORY

DAILY BULLION REPORT

17 Dec 2024

- BULLDEX
- GOLD
- SILVER



Kedia Stocks & Commodities Research Pvt. Ltd.



Research Advisory | White Labelling | Digital Marketing

DAILY BULLION UPDATE

KEDIA ADVISORY

17 Dec 2024

T.O

BULLDEX SNAPSHOT

Ras

Commodity	Expiry	Open	High	Low	Close	% Change
MCXBULLDEX	24-Dec-24	18750.00	18882.00	18750.00	18847.00	0.15
MCXBULLDEX	27-Jan-25	0.00	0.00	0.00	18969.00	-0.08

BULLION SNAPSHOT

Commodity	Expiry	Open	High	Low	Close	% Change
GOLD	5-Feb-25	77082.00	77399.00	76904.00	77061.00	-0.10
GOLD	4-Apr-25	77770.00	78050.00	77550.00	77682.00	-0.13
GOLDMINI	3-Jan-25	76500.00	76859.00	76350.00	76486.00	-0.14
GOLDMINI	5-Feb-25	77099.00	77405.00	76918.00	77078.00	-0.07
SILVER	5-Mar-25	91013.00	91571.00	90750.00	91183.00	0.20
SILVER	5-May-25	92692.00	93321.00	92517.00	92962.00	0.19
SILVERMINI	28-Feb-25	91080.00	91610.00	90800.00	91212.00	1.06
SILVERMINI	30-Apr-25	92728.00	93400.00	92587.00	93029.00	4.88

OPEN INTEREST SNAPSHOT

Commodity	Expiry	% Change	% Oi Change	Oi Status
MCXBULLDEX	24-Dec-24	0.15	7.32	Fresh Buying
MCXBULLDEX	27-Jan-25	-0.08	0.00	Long Liquidation
GOLD	5-Feb-25	-0.10	1.03	Fresh Selling
GOLD	4-Apr-25	-0.13	5.25	Fresh Selling
GOLDMINI	3-Jan-25	-0.14	2.66	Fresh Selling
GOLDMINI	5-Feb-25	-0.07	3.83	Fresh Selling
SILVER	5-Mar-25	0.20	0.63	Fresh Buying
SILVER	5-May-25	0.19	5.21	Fresh Buying
SILVERMINI	28-Feb-25	0.19	1.06	Fresh Buying
SILVERMINI	30-Apr-25	0.19	4.88	Fresh Buying

INTERNATIONAL BULLION SNAPSHOT

Commodity	Open	High	Low	Close	% Change
Gold \$	2651.48	2664.48	2643.65	2651.78	0.24
Silver \$	30.55	30.77	30.46	30.52	-0.16

RATIOS

Ratio	Price	Ratio	Price	Ratio	Price
Gold / Silver Ratio	84.51	Silver / Crudeoil Ratio	15.14	Gold / Copper Ratio	94.64
Gold / Crudeoil Ratio	12.80	Silver / Copper Ratio	111.98	Crudeoil / Copper Ratio	7.40

Disclaimer: http://bit.ly/2ziDavw



in @kediaadvisory







Important levels for Importers/Exporters

KEDIA ADVISORY

17 Dec 2024

T.O

Important levels for Jewellery/Bullion Dealers

Raz

N.	Booking Price for Sellers	Booking Price for Buyers		Booking Price for Sellers	Booking Price for Buyers
MCX GOLD	77371.00	76751.00	MCX SILVER	91903.00	90463.00
	77581.00	76541.00		92663.00	89703.00

	Booking Price for Sellers	Booking Price for Buyers
RUPEE	85.06	84.70
KUPEE	85.28	84.48

ME.	Booking Price for Sellers	Booking Price for Buyers		Booking Price for Sellers	Booking Price for Buyers
COMEX	2670.90	2645.60	COMEX	30.93	30.11
GOLD	2683.80	2632.70	SILVER	31.24	29.80

Click here for download Kedia Advisory Special Research Reports



Disclaimer: http://bit.ly/2ziDavw









KEDIA ADVISORY

Technical Snapshot



BUY GOLD FEB @ 76900 SL 76700 TGT 77150-77250. MCX

Observations

Gold trading range for the day is 76625-77615.

Gold remained in range as investor caution set in ahead of the U.S. Federal Reserve's policy meeting.

Investors see Fed lowering rates by 25 bps later in the week

Gold demand should remain strong until the U.S. and global growth puts in a floor, with buying as a hedge against equity downside.

Gold discounts in India widened last week to their highest in over two months.



GOLD APR-FEB	621.00
GOLDMINI FEB-JAN	592.00

Commodity	Expiry	Close	R2	R1	РР	\$1	S2
GOLD	5-Feb-25	77061.00	77615.00	77335.00	77120.00	76840.00	76625.00
GOLD	4-Apr-25	77682.00	78260.00	77970.00	77760.00	77470.00	77260.00
GOLDMINI	3-Jan-25	76486.00	77075.00	76780.00	76565.00	76270.00	76055.00
GOLDMINI	5-Feb-25	77078.00	77620.00	77350.00	77135.00	76865.00	76650.00
Gold \$		2651.78	2673.83	2662.35	2653.00	2641.52	2632.17

Trading Levels

Disclaimer: http://bit.ly/2ziDavw







KEDIA ADVISORY

Technical Snapshot



BUY SILVER MAR @ 90600 SL 89800 TGT 91400-92000. MCX

Observations

Silver trading range for the day is 90350-91990.

Silver edged higher as investors braced for a busy week of central bank meetings and economic data releases.

US Jobless Claims increased by 242K against expectations of a slight decline to 220K from the previous week's 225K.

The ECB cut rates by 0.25% to 3% against the will of some doves, who wanted more aggressive cuts.

US Producer prices were mixed, with the headline PPI accelerating at a 0.4% pace, twice as much as the 0.2% expected, from 0.3% in October.

OI & Volume



oprodu	
SILVER MAY-MAR	1779.00
SILVERMINI APR-FEB	1817.00

Commodity	Expiry	Close	R2	R1	PP	S 1	S2
SILVER	5-Mar-25	91183.00	91990.00	91590.00	91170.00	90770.00	90350.00
SILVER	5-May-25	92962.00	93740.00	93355.00	92935.00	92550.00	92130.00
SILVERMINI	28-Feb-25	91212.00	92015.00	91610.00	91205.00	90800.00	90395.00
SILVERMINI	30-Apr-25	93029.00	93820.00	93425.00	93005.00	92610.00	92190.00
Silver \$		30.52	30.89	30.70	30.58	30.39	30.27

Trading Levels

Disclaimer: http://bit.ly/2ziDavw





Page No. 5

NEWS

17 Dec 2024

KEDIA ADVISORY

Gold remained in range as investor caution set in ahead of the U.S. Federal Reserve's policy meeting where the central bank is expected to deliver a third rate cut this year and provide hints regarding its 2025 outlook. The Fed is anticipated to lower interest rates by a quarter point at its two-day policy meeting, which starts on Tuesday. San Francisco Fed President Mary Daly, for example, said this month that she was comfortable cutting rates in December, but advocated "a more thoughtful and cautious approach" on further reductions.

Asia Gold: India discounts at over 2 – month highs; China stimulus plan fails to impress - Gold discounts in India widened to their highest level in over two months as a rebound in domestic prices during the wedding season curtailed demand, while China's stimulus measures did little to revive consumer confidence in the key market. Indian dealers offered a discount of up to \$9 an ounce over official domestic prices, up from last week's discount of up to \$2. Dealers in China were offering discounts between \$19.4-\$25 per ounce, compared with last week's \$11-\$15 discount. Premium in Singapore was at \$1.50, a trader said, while in Hong Kong, gold was sold at \$1.50-\$2.00 premiums. In Japan, a trader quoted a premium of \$3.0 per ounce to discounts up to \$4.5.

China's central bank resumes gold purchases after six – month hiatus in Nov - China's central bank resumed buying gold for its reserves in November after a six-month pause, official data by the People's Bank of China (PBOC) showed. Resumption of its purchases may support Chinese investor demand which was muted since the PBOC paused its 18-month buying streak in May. China's gold holdings rose to 72.96 million fine troy ounces at the end of November, up from 72.80 million troy ounces a month earlier. The value of China's gold reserves fell to \$193.43 billion at the end of last month from \$199.06 billion at the end of October.

Central bank gold buying skyrockets in October, led by India, Turkey and Poland - Central banks reported 60 tons of net gold purchases in October, the highest amount recorded in 2024, according to the latest figures from the World Gold Council (WGC). The October tally doubled that of the 12-month average with the RBI leading both y-t-d purchases and those reported during the month. India added 27t in October, bringing its total gold purchases to 77t y-t-d. India's y-t-d net buying represents a five-fold increase on its 2023 activity. Emerging market central banks continued to dominate the market with Turkey and Poland adding 72t and 69t y-t-d to their gold reserves, respectively. These three central banks alone account for 60% of total global net purchases reported this year. Several other central banks reported net increases of one ton or more to their gold reserves in October.

Gold ETF demand turns positive for year – to – date, says WGC - Global physically-backed gold exchange-traded funds (ETFs) saw inflows for the sixth straight month in October, with year-to-date flows turning positive for the first time this year, the World Gold Council (WGC) said. Demand was supported by North American and Asian flows, the WGC added. Gold-backed ETFs attracted \$4.3 billion of inflows in October to lift collective holdings to 3,244 tons, the WGC said. After three years of outflows, driven by high interest rates, the past six months have seen a marked reversal. Continued inflows and record gold prices lifted global assets under management to a month-end record of \$286 billion in October, the WGC said in a note. The WGC added that worldwide gold trading volumes edged higher, supported by over-the-counter (OTC) and ETF activities.

Disclaimer: http://bit.ly/2ziDavw



in @kediaadvisory





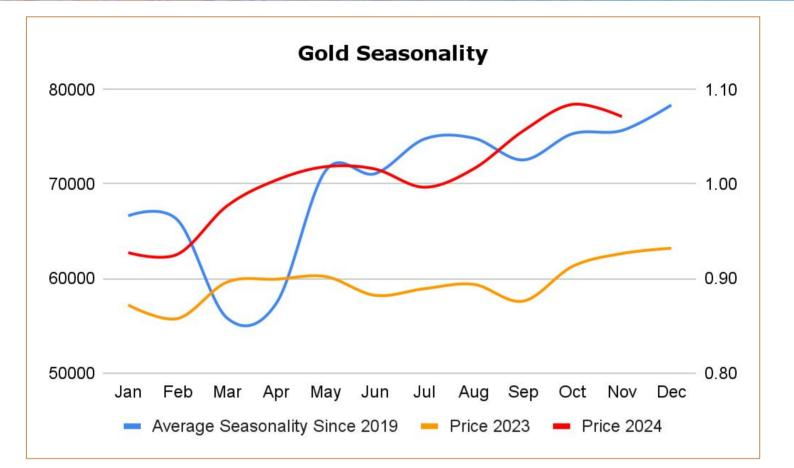


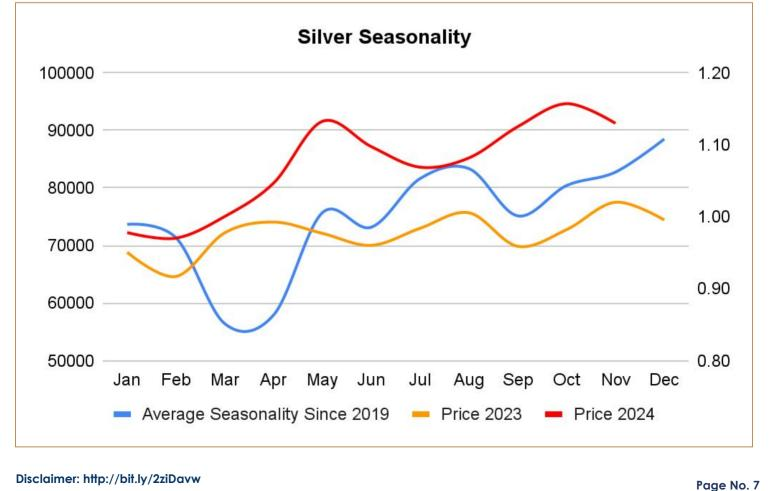
SEASONALITY

kediaadvisory.com

in @kediaadvisory

KEDIA ADVISORY



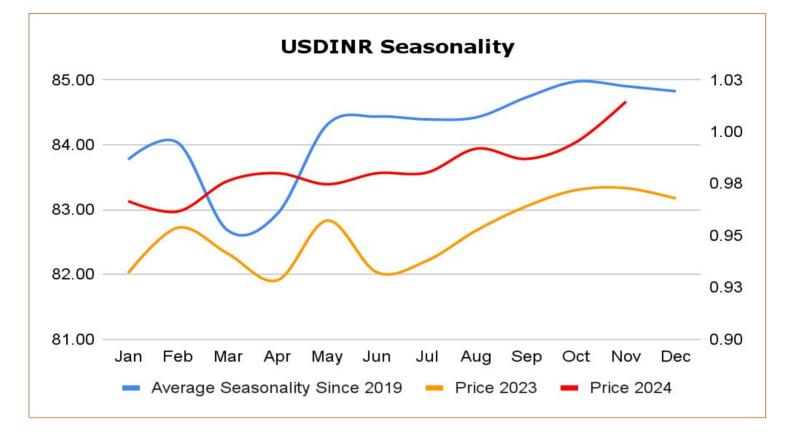


/kediaadvisory

USDINR Seasonality & Economical Data

KEDIA ADVISORY

8



Weekly Economic Data

Date	Curr.	Data	Date	Curr.	Data
Dec 16	EUR	French Flash Manufacturing PMI	Dec 17	USD	NAHB Housing Market Index
Dec 16	EUR	French Flash Services PMI	Dec 18	EUR	Final CPI y/y
Dec 16	EUR	German Flash Manufacturing PMI	Dec 18	USD	Building Permits
Dec 16	EUR	German Flash Services PMI	Dec 18	USD	Current Account
Dec 16	EUR	Flash Manufacturing PMI	Dec 18	USD	Crude Oil Inventories
Dec 16	EUR	Flash Services PMI	Dec 19	USD	Federal Funds Rate
Dec 16	USD	Empire State Manufacturing Index	Dec 19	USD	Final GDP q/q
Dec 16	USD	Flash Manufacturing PMI	Dec 19	USD	Unemployment Claims
Dec 16	USD	Flash Services PMI	Dec 19	USD	Final GDP Price Index q/q
Dec 17	EUR	German ifo Business Climate	Dec 19	USD	Philly Fed Manufacturing Index
Dec 17	EUR	German ZEW Economic Sentiment	Dec 19	USD	Existing Home Sales
Dec 17	USD	Core Retail Sales m/m	Dec 19	USD	Natural Gas Storage
Dec 17	USD	Retail Sales m/m	Dec 20	USD	Core PCE Price Index m/m

Disclaimer: http://bit.ly/2ziDavw



in @kediaadvisory



Page No. 8



DISCLAIMER

This Report is prepared and distributed by Kedia Stocks & Commodities Research Pvt Ltd. Our SEBI REGISTRATION NUMBER - INH000006156. for information purposes only. The recommendations, if any, made herein are expressions of views and/or opinions and should not be deemed or construed to be neither advice for the purpose of purchase or sale through KSCRPL nor any solicitation or offering of any investment /trading opportunity. These information/opinions/ views are not meant to serve as a professional investment guide for the readers. No action is solicited based upon the information provided herein. Recipients of this Report should rely on information/data arising out of their own investigations. Readers are advised to seek independent professional advice and arrive at an informed trading/investment decision before executing any trades or making any investments. This Report has been prepared on the basis of publicly available information, internally developed data and other sources believed by KSCRPL to be reliable. KSCRPL or its directors, employees, affiliates or representatives do not assume any responsibility for or warrant the accuracy, completeness, adequacy and reliability of such information/opinions/ views. While due care has been taken to ensure that the disclosures and opinions given are fair and reasonable, none of the directors, employees, affiliates or representatives of KSCRPL shall be liable for any direct, indirect, special, incidental, consequential, punitive or exemplary damages, including lost profits arising in any way whatsoever from the information/opinions/views contained in this Report. The possession, circulation and/or distribution of this Report may be restricted or regulated in certain jurisdictions by appropriate laws. No action has been or will be taken by KSCRPL in any jurisdiction (other than India), where any action for such purpose (s) is required. Accordingly, this Report shall not be possessed, circulated and/ or distributed in any such country or jurisdiction unless such action is in compliance with all applicable laws and regulations of such country or jurisdiction. KSCRPL requires such a recipient to inform himself about and to observe any restrictions at his own expense, without any liability to KSCRPL. Any dispute arising out of this Report shall be subject to the exclusive jurisdiction of the Courts in India.

KEDIA ADVISORY

KEDIA STOCKS & COMMODITIES RESEARCH PVT LTD

Mumbai, India SEBI REGISTRATION NUMBER - INH000006156 For more details, please contact: +91 93234 06035 / 96195 51022 Email: info@kediaadvisory.com

Regd.Off.: 1, 2, 3 & 4, 1st Floor, Tulip Bldg, Flower Valley Complex, Khadakpada Circle, Kalyan-(W), Mumbai-421301